





New Features Guide

Maintenance Release 18

www.portaone.com

Copyright Notice & Disclaimers

Copyright © 2000-2008 PortaOne, Inc. All rights reserved

PortaSwitch: New Features Guide, September 2008 Maintenance Release 18 V1.18.1

Please address your comments and suggestions to: Sales Department, PortaOne, Inc. Suite #400, 2963 Glen Drive, Coquitlam BC V3B 2P7 Canada.

Changes may be made periodically to the information in this publication. Such changes will be incorporated in new editions of the guide. The software described in this document is furnished under a license agreement, and may be used or copied only in accordance with the terms thereof. It is against the law to copy the software on any other medium, except as specifically provided in the license agreement. The licensee may make one copy of the software for backup purposes. No part of this publication may be reproduced, stored in a retrieval system, or transmitted in any form or by any means, electronic, mechanical, photocopied, recorded or otherwise, without the prior written permission of PortaOne Inc.

The software license and limited warranty for the accompanying products are set forth in the information packet supplied with the product, and are incorporated herein by this reference. If you cannot locate the software license, contact your PortaOne representative for a copy.

All product names mentioned in this manual are for identification purposes only, and are either trademarks or registered trademarks of their respective owners.

Table of Contents

	Preface	
1.	New Features in PortaBilling100	4
	Support for 'email' Account IDs	5
	Service Configuration in a Product	5
	Mass Change of Subscription Plans	6
	Routing to Domain Name	6
	New and Improved Monitoring System	7
	Billing Engine Log Viewer	
	Improved Cost/Revenue Report	9
2.	New Features in PortaSIP	
	Instant Messaging	
	Call Waiting	
	RTP Proxy Control at Account/Customer Level	
	Multi-DID Control	
	Support for Intercom Calls	
	SIP Log Indexing	
3.	New Features in PortaUM	
	IVR Personalization	
	Hebrew Language Support for IVR	

Preface

60

This document describes new features found in PortaSwitch Maintenance Release 18.

Where to Get the Latest Version of This Guide

The hard copy of this guide is updated at major releases only and does not always contain the latest material on enhancements introduced between major releases. The online copy of this guide is always up-to-date and integrates the latest changes to the product. You can access the latest copy of this guide at: www.portaone.com/support/documentation/.

Conventions

This publication uses the following conventions:

- Commands and keywords are given in **boldface**
- Terminal sessions, console screens, or system file names are displayed in fixed width font

Caution indicates that the described action might result in program malfunction or data loss.

NOTE: Notes contain helpful suggestions about or references to materials not contained in this manual.

Timesaver means that you can save time by performing the action described in the paragraph.

Tips provide information that might help you solve a problem.



1 New Features in PortaBilling100

Support for 'email' Account IDs

In an age of service convergence, the key is to let users access all services on a network using an easy-to-remember identifier. To simplify the deployment of converged communication services, where the same ID is used for email, instant messaging and calls, PortaBilling now supports using an email address instead of an **E.164** number for SIP services. Such 'email' IDs can now be employed for services where users were previously limited to a phone number.

For instance, if you want to call John Smith, you no longer have to try memorizing his phone number, but simply enter his email address (e.g. john.smith@domain.com).

When using the 'email' ID format, you may wonder how the system will match the email address with the rates in your tariff. The standard **E.164** prefix for a destination match is not applicable here. Instead, you have to add a symbolic destination **(a)** to the list of phone number prefixes on the Destinations page. Thus anyone making a phone call to account A (a@xxx.com) will be charged according to the termination rates associated with the **(a)** destination.

The 'email' format for account ID entry may be specified:

- in the primary identification of the account;
- when entering an alternative account identification Account Alias;
- when assigning a call forwarding mode to a specific account Forward to CLD and Follow-me configuration;
- when defining abbreviated dialing #To Dial entry;
- when testing a dial plan for a specific telephone number.

Service Configuration in a Product

In earlier releases, you had the option of defining the configuration of specific services for a whole IP Centrex environment (configured in customer info and applied to all accounts under that customer) or for a certain phone line (configured in account info). With MR18 you gain the ability to specify default service configuration parameters as part of a product's definition. This allows you to apply the same settings (e.g. maximum bandwidth, or the availability of a unified communications service) for all accounts with this product.

Using the **Service Features** tab on the **Edit Product** page, the administrator can activate/deactivate various features relative to the

service type selected. All accounts associated with this product will then be modified.

۵		\$	1		E	dit 'WiF	i acce	ess' P	rod	uct		B Europe/Andorra		2	
•		Save 🖃	Save	& Close	🛞 Close	🧵 Rate	Lookup	🗈 Ci	one	📲 Objec	ts		🕅 Logout		Log
		iuct Name aged By		access inistrator o	inly	×	Curre	ncy ∪S	Ð					_	
		General	Info	Maintena	ance Onli	ne Signup	Access	ibility	Sub	scriptions	Notepad	Service Features			
	Ser	vice Type	Wi-	Fi	~										
	Spe	ed Limit	Yes			~									
	RX	Rate	6		Mbps	~									
	TX F	Rate	8		Mbps	*									

NOTE: To activate the **Service Type** select menu, first specify the **Accessibility** settings for each service type provided.

It should be noted that bandwidth for data transfer services (such as WiFi) can now be controlled as part of a product's definition via the PortaBilling web interface, using the Wi-Fi service type.

Mass Change of Subscription Plans

Should you decide to change the mandatory subscriptions included in a certain product, you can now propagate changes to all accounts with this product by a single click.

To do this, simply navigate to the Subscriptions tab on the Edit Product page and use the **Reapply Subscriptions** button.

6	>	\$	i		Edit	'SIP	Product' I	Produc	ct	🕓 Eu	rope/And	lorra	pb-root	?	Help
•	🗈 Add		jave	📄 Save	& Close	🛞 Clo	se 🔯 Rate	Lookup	🖻 Clo	ne 📲 C	bjects		🕅 Logout		Log
	luct Name aged By		Produ	uct ator only		*	Currency ∪S	3D							
[General I	Info	Mair	ntenance	Online S	ignup	Accessibility	Subscri	ptions	Notepad	Servic	e Feati	ures		
Edi	New su	bscr	_	ption on plan Ibscription:	<u> </u>	elete ×		-							

Routing to Domain Name

You can now specify the domain address of the gateway/proxy in the outgoing connection configuration, and PortaSwitch will dynamically resolve it to the IP address. This simplifies interconnection with carriers

who use DNS round robin or similar techniques to provide loadbalancing among multiple proxies.

The domain address may be specified instead of a numeric IP address for the following entries:

- **Remote IP** field for a 'VoIP to Vendor' connection (see the image below);
- **SIP Proxy** input on the Customer Info page navigate to the Permitted SIP Proxies tab;
- **SIP URI** entry on the Account Info page navigate to the Forward tab (note: only available when **Forward Mode** on the **Service Features** tab is set to **Forward to SIP URI**);

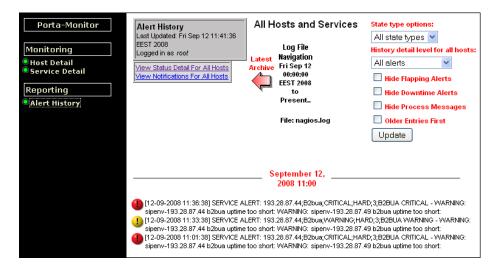
۵	V	\$ 🖬 🗠		Edit 'SII	P-URI' Co	nnection	🕓 Europ	e/Andorra	pb-root	? Help
•	🖬 Save	🗟 Save & Close	🛞 Close	🚹 Load	街 Objects				🕅 Logout	目 Log
		Description Service Typ	SIP-URI e Voice Call	IS	×	Type Routing Criteria	VoIP to Vendor a None	*		
		Gener	al Info							
		Remote IP RTP Proxyir		omain.com irect		· · · · · · · · · · · · · · · · · · ·				
		Tariff	S	IP(v)		× *				
		Capacity	10	00		*				
		Hide CLI Mo	de c.	lear calle	r info	*				
		Vendor Acc	ount N	one		*				
		Translation	Rule			2	0			
		Outgoing R	Jle			(?)				
		CLI Transla	tion Rule			2	2			

New and Improved Monitoring System

The new system includes an extended set of monitoring probes that enable you to monitor not only system parameters like CPU load or disk space, but also PortaBilling specific functionalities such as the execution of periodic tasks.

Porta-Monitor Monitoring Host Detail Service Detail Reporting	Current Network Status Last Updated: Fri Sep 12 11:44:41 EEST 2008 Updated every 30 seconds Logged in as <i>root</i>	Up Down 5 0	ost Status Totals Unreachable Pe 0 Problems All Type 0 5	0 61	Varning Unk	Status Totals nown Critical Pending 0 1 0 ems All Types 62
Alert History	Host ↑↓ Service ↑↓	Status ↑↓	Service Statu All H		or Attempt 1	Status Information
	<u>Master</u> <u>CPU Usage</u>	ок	12-09-2008 11:43:29		1/3	IDLE OK - cpu_idle 99.3; cpu_sys 0.0; cpu_user 0.7; cpu_nice 0.0; sys_interrupt 0.0;
	Current Load	ок	12-09-2008 11:42:30	1d Oh 59m 11s	1/3	OK - load average: 0.17, 0.09, 0.08
	Disk Load	ок	12-09-2008 11:43:51	1d Oh 58m 50s	1/3	HDD_LOAD OK - hdd_load 0%:
	<u>Disk SMART</u>	ок	12-09-2008 11:43:39	1d Oh 59m 2s	1/3	HDD_SMART OK - /dev/twa0 port 0 ok or cannot check: /dev/twa0 port 1 ok or cannot check: /dev/twa0 port 2 ok or cannot check: /dev/twa0 port 3 ok or cannot check:

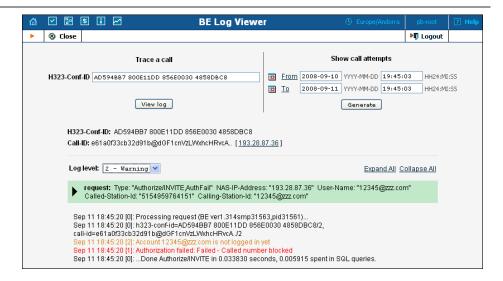
The monitoring system provides advanced control of various alerts via a web GUI. This allows easy, efficient supervision of all aspects of PortaSwitch operations by PortaOne staff.



The new monitoring system will also be made available to customers running PortaSwitch releases MR16 and MR17.

Billing Engine Log Viewer

The GUI for browsing call processing logs, generated by the billing engine for easier troubleshooting, has been improved. These logs are now presented with text indentation and color highlighting for enhanced clarity. Embedded XML formatting allows easy integration with thirdparty applications for log processing.



MR18 also introduces log indexing, which can be done on a dedicated server for customers with large log volumes. This allows rapid retrieval of the required information with a minimum load on the server's CPU and disk system.

Improved Cost/Revenue Report

The built-in cost/revenue report now provides sub-totals for individual services.

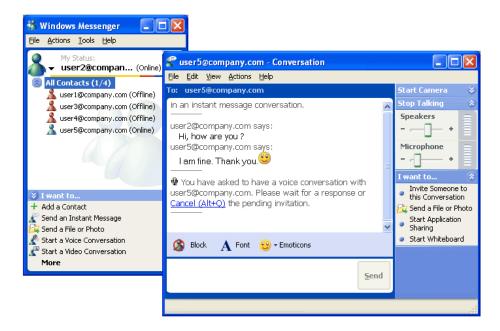
	<u>Eile E</u> dit ⊻i	ew <u>I</u> nsert	F <u>o</u> rmat <u>T</u> o	ols <u>D</u> ata <u>M</u>	lindow <u>H</u> el	þ					_ (a ×
	🖻 🖬 🎒	۵ 🌮 🕈	- 🖻 🛍 🕺	🌮 🕶 🤮	Σ ƒ* 💈	H 🛍 🛛	🙄 🔤 Arial		v 10	• B	I∐≣	" *
	A1 -	- =	Customer									
	Α	В	С	D	E	F	G	H	I	J	K	
	Customer	Destination	Country	Description	Calls	Gross	Rated,	Rated,	Total	Total	Service	
						margin,	SeC.	min.	Cost,	Revenue,		
1						USD			USD	USD		
2	SmartNet	3741	ARMENIA	Yerevan	7	0.80521	839	13.983333	1.19768		Voice Calls	
3	SUBTOTAL				7	0.80521	839	13.983333	1.19768	2.00289		
4	SmartNet	61	AUSTRAL	Proper	7	1.27417	8027	133.78333	3.05561	4.32978	Voice Calls	
5	SmartNet	61404	AUSTRAL	A	1	0.43478	369	6.15	0.98769	1.42247	Voice Calls	
6	SUBTOTAL				8	1.70895	8396	139.93333	4.0433	5.75225		
7	SmartNet	43	AUSTRIA	Proper	8	2.35228	12856	214.26667	3.20971	5.56199	Voice Calls	
В	SUBTOTAL				8	2.35228	12856	214.26667	3.20971	5.56199		
9	SmartNet	994	AZERBAIJ	Proper	6	1.51933	1305	21.75	3.66377	5.1831	Voice Calls	
10	SmartNet	99450	AZERBAIJ	Mobile	1	0.18463	130	2.1666667	0.40983	0.59445	Voice Calls	
11	SUBTOTAL				7	1.70396	1435	23.916667	4.0736	5.77756		
12	Pre-paid car	375	BELARUS	Proper	2	106.21	2126	35.433333	5.58076	111.7908	Voice Calls	
13	SmartNet	375	BELARUS	Proper	20	11.2362	5279	87.983333	14.06189	25.29809	Voice Calls	
14	Pre-paid car	37517	BELARUS	Minsk	1	-0.18254	517	8.6166667	1.70489	1.52235	Voice Calls	
15	SmartNet	37517	BELARUS	Minsk	1	0.261	178	2.9666667	0.58698	0.84798	Voice Calls	-
H I		34-02-20-2	2004-02-2	0-Inbound b)/		•				•	
Rea	dy											- /

2. New Features in PortaSIP

Instant Messaging

Instant messaging, also known as "IM" or chat, is a technology that provides near-real time text-based communication between two parties over a network connection. Although the ability to communicate with another user via text in near-real time makes this capability different from email, the ability to leave messages for a user who is offline narrows that difference.

PortaSIP now includes an advanced messaging module that enables online messaging, server-side message storage for offline users (so they can receive messages later), and the option of maintaining a full message history on the server. Together with presence services and voice calls this new feature offers you a full real-time communication experience.



Supported by nearly all VoIP multimedia clients, such as eyeBeam, x-Lite, and MS Messenger, instant messaging can be easily used to post messages privately from any computer or mobile device.



Call Waiting

The call waiting service signals you that there is another incoming call. It enables you to put one caller on hold while you talk to the other, and to switch between these two calls.

Since some companies may charge extra for this service, the ability to disable call waiting on the provider side is needed. PortaSwitch can now control delivery of the call waiting feature to IP phones and allow administrators to disable call waiting for a specific account. So it's up to you whether to make call waiting an add-on service or not.

To disable the call waiting feature, simply go to the Service Features tab on the Account Info page and select the **Disable Call Waiting** check box.

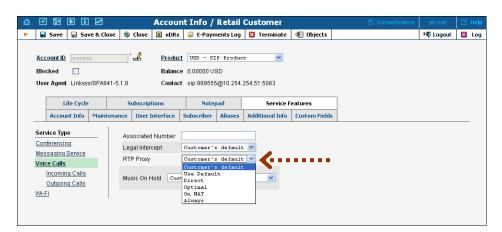
6	} 🗹 📴 😫	3 🚺 [Accou	nt In	ifo / Re	tail Cus	stome	r '808	94'			pb-root	? Help
•	属 Save	🚽 Save	& Close	🛞 Close	: 🗉 :	xDRs 📮	E-Paymen	ts Log	🔀 Tern	inate	📲 Objects		🕅 Logout	📒 Log
Ble	count ID 9995 ocked er Agent Links		1-5.1.8			<u>t</u> USD – s e 0.000000 t sip:9995			× 5063					
	Life Cycle		Su	bscriptions	:	Note	pad		Service I	Feature	5			
	Account Info	Mainten	nance	User Inter	face	Subscriber	Aliases	Additio	onal Info	Cust	om Fields			
<u>Co</u> Me	rvice Type nferencing ssaging Service ice Calls Incoming Calls		For Ma: Tim	Enabled ward Mode kimum Forv neout, sec		No Fort	varding	~		Mode Voice Ring Preser	t Answering /PN Distinctiv nt Caller Info	Cust	g, forward, comer's defs	
<u>Wi</u>	Outgoing Calls Fi			l Processir abled	Ig					Disabl	e Call Waiting	>	~ ····	

RTP Proxy Control at Account/Customer Level

In addition to the option of media proxying based on a specific vendor's proxying policy, it is now possible to activate full media proxying for a specific account (phone line) or a specific customer (all accounts under the customer). This can be used to force NAT traversal on the PortaSwitch side in complex network configurations, or to provide users with an extra level of privacy.

RTP proxy control at the account level can be configured on the Account Info/Customer Info page by using the Service Features tab. The possible configuration options include:

- Default Identical to the vendor's proxying configuration.
- Direct The RTP stream should be sent directly to the node, i.e. an RTP proxy should not be used.
- Optimal The node is capable of NAT traversal, and no RTP proxying is required unless specifically requested.
- OnNat The node is not capable of NAT traversal; engage an RTP proxy if the other party is behind NAT.
- Always When sending a call to the node, always engage RTP proxying so that no media stream goes directly to it.
- Customer's default Identical to the customer's proxying configuration (only available at the account level).



Multi-DID Control

If multiple DIDs (sets of phone numbers) have been allocated to a single user via the Account Alias feature, the PortaSwitch administrator can define which of these will be allowed independent SIP registrations (i.e. they can be used on different phones), and which can only be used in conjunction with the main account. This extends the available service options to hosted IP PBX and SIP trunking services.

Account Alias registration can be done by the administrator on the Account Info page, using the Aliases tab.

ക		80	\$	i		Acc	ount 1	[nfo /	Retail (Customer		Europe/Andorr	ra pb-root	?	Help
•	🗈 A	dd		Save	📄 Sa	ve & Close	🛞 Clos	se 🔳 x	DRs 🗐	E-Payments Log	🔀 Terminate	街 Objects	💵 Logout		Log
Acc	<u>ount ID</u>	10	3808		· · · · · · · · · · · · · · · · · · ·	' 🖌 🕴	Product	Demo Pro	duct	*					
Blo	:ked						Balance	10.00000	EUR						
Use	r Agent						Contact								
											_				
	Life	Cycl	e		Subscri	ptions	Note	epad	Serv	ice Features					
	Accoun	t Inf	fo	Mainte	enance	User Inter	face S	ubscriber	Aliases	Additional Info					
Edi			Alia	<u>s id</u>		Allow aut		on/registra		e					
	43002	3							×						

Select the **Allow authentication/registration** check box next to each Alias ID to allow incoming calls to be routed directly to the alias account.

Support for Intercom Calls

Intercom calls enable users belonging to the same group to use two phones like an on-door speakerphone. One user dials a special code before the phone number, and a two-way audio channel is established automatically. The second user does not need to pick up his handset. Instead, hands-free mode is activated, and both users can now talk to each other. Most VoIP phones with the SIP protocol can be used for intercom calls.

In PortaSIP an intercom group is defined as all the accounts under the same customer. To activate this feature, the administrator should enable the **Paging/Intercom** option and specify the **Paging/Intercom Prefix** using the Service Features tab.

Porta 🌄 Switch

۵		0.0	\$ [i 🗹				E	dit C	ustomer					٩	Europe/Andorra	pb-	root	21	Help
•		Save		5ave & Clos	ie 🔇) Close	🔳 xDRs	🗔 Accou	ints	📮 E-Paymer	nts Log	I 🗌 Inve	oices	🔀 Termi	inate	📲 Objects	Þ1∏ Lo	ogout		Log
C	Custo	mer Na	me [Demo Cust	omer		*	Opening Ba	alance	0.00000 USE)									
E	Blocked 0.00000																			
7	Type Retail Customer Class Default customer class																			
	_																			
		Taxatio	n	Abbreviat	ed Dia	ling 9	5ubscriptic	ns Notep	oad	Service Feat	ures	Permitt	ed SIP F	Proxies						
	1	Address	5 Info	Mainten	ance	User In	terface	Dialing Rule	s Ad	lditional Info	Payr	nent Info	Custo	m Fields	1					
																				-
_		e Type			Set	t CLI To	[Original (CLI (d	io no 💙	L	imit Simulta	aneous	Calls		No		~]	
		rencing			Cer	ntrex Nur	nber*					Max Number Of Simultaneous Calls *]		
		<u>Service</u>			Firs	st Login C	Freeting	No		~	Minimum Funds Reserved Per Call							USE		
_		<u>p Intern</u> aaina S	_		Hid	ie CLI	[No	_	~	P	aging/Inter	com			Yes		~	ī 🗸	í -
		et Acces			Hid	ie CLI Pre	efix				P	aging/Inter	com Pre	efix *		433				
_		ity Base	_		She	ow CLI Pr	refix												-	
9	Sessi	on Basi	ed																	
Y	/oice	Calls																		
	In	coming	Calls																	
	0	Itgoing	Calls																	
V	<u>Vi-Fi</u>																			

SIP Log Indexing

MR18 introduces SIP log indexing, which can be done on a dedicated server for customers with large log volumes. This allows rapid retrieval of the required information with minimum load on the server's CPU and disk system.

3. New Features in PortaUM

IVR Personalization

Users can now perform account self-configuration (such as managing their forwarding mode and follow-me numbers) or receive extra information (e.g. hearing the last calls made or received on their phone line) via the IVR menu.

Here is just a short list of what you can now do with the new enhanced IVR menu:

- Change your IVR language;
- Hide/show an incoming caller's number (if the user is subscribed to this service);
- Recharge the account;
- Retrieve balance information;
- Manage voicemail preferences;
- Record a custom greeting;
- Enable/disable auto attendant preferences;
- Manage Forward mode and Follow-me numbers.

Hebrew Language Support for IVR

In addition to English, Russian and Spanish language, support for Hebrew has been added to the PortaUM management IVRs.

We plan to include more languages soon. Your requests for specific languages are welcome.